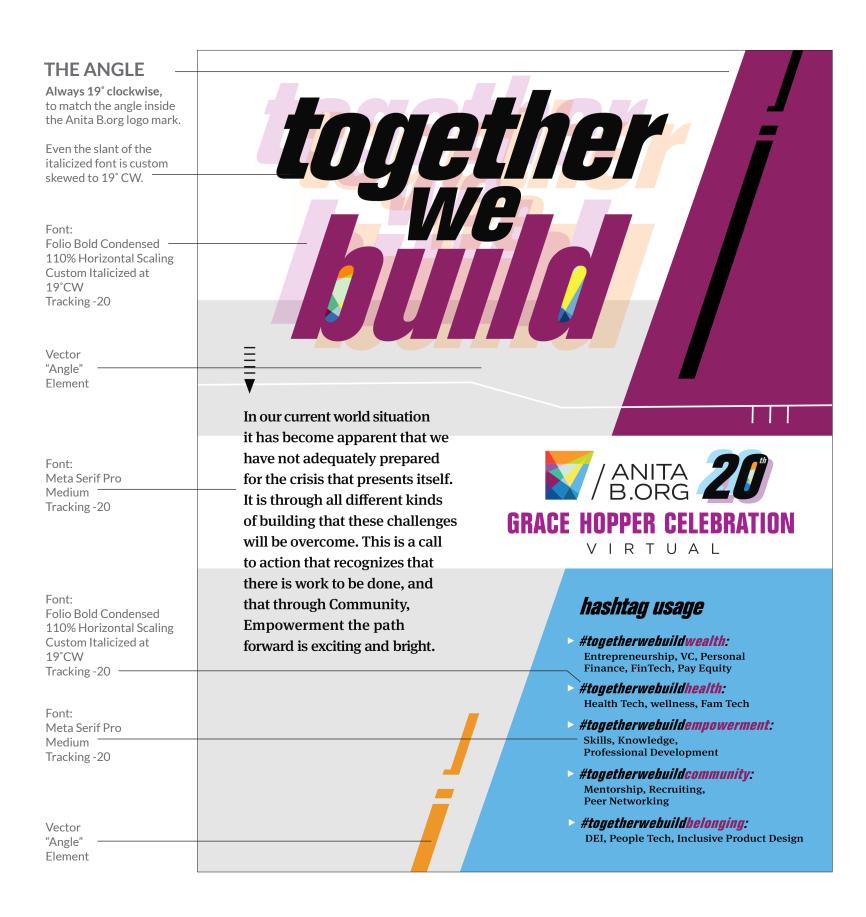


STYLE GUIDE





(Details on page 3)

COLORS, ELEMENTS AND FONTS

RICH BLACK

PMS 6C CMYK = 40/30/30/100 RGB = 17/25/33 HEX = #101820

AUBERGINE

PMS 2592C CMYK = 40/100/0/0 RGB = 141/33/101 HEX = #8d2165

SUBLIME

PMS 382C CMYK = 29/0/100/0 RGB = 193/216/47 HEX = #C1D82F

TANGERINE

PMS 151C CMYK = 0/48/95/0 RGB = 238/151/40 HEX = #F89728

NAVY

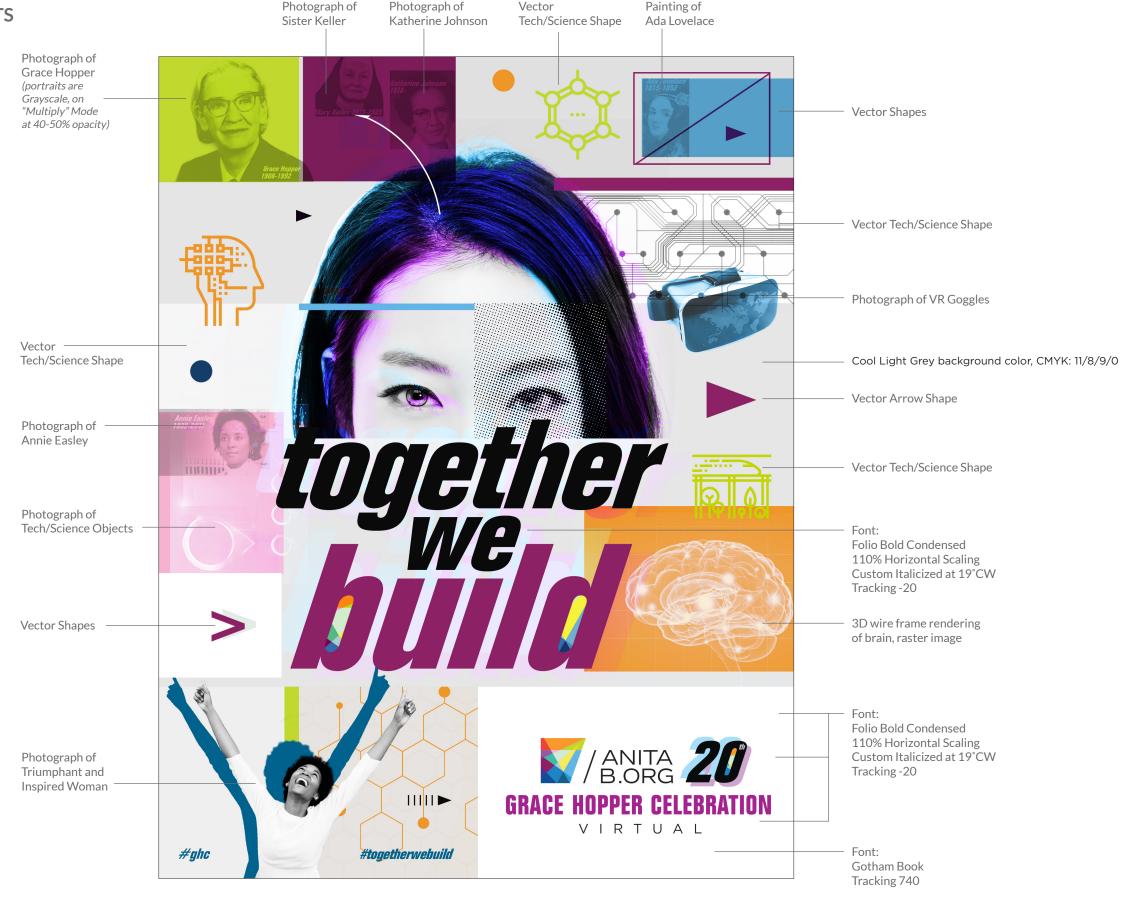
PMS 301C CMYK = 100/59/20/20 RGB = 0/98/140 HEX = #005c88

BLUSH

PMS 217C CMYK = 1/31/0/0 RGB = 246/178/207 HEX = #f6b2cf

NAVY

PMS 2915C CMYK = 60/9/0/0 RGB = 98/181/229 HEX = #54BCEB



CMYK = 45/0/99/0
RGB = 159/199/60
HEX = #99CA3C

Together we academic

ACADEMIC ACADEMIC

ACADEMIC

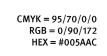
**



















CMYK = 37/0/1/0 **together interactive**RGB = 147/221/249
HEX = #93DDF9 **build media**

CMYK = 42/40/0/0 **together security/**RGB = 152/152/244
HEX = #9898F4 **build privacy**

CMYK = 16/53/10/0
RGB = 209/139/174
HEX = #D18BAE

together software engineering

CMYK = 80/98/0/0 RGB = 90/49/146 HEX = #5A3192 **together build entrepreneurship**

CMYK = 29/1/100/0 RGB = 194/213/37 HEX = #C2D525 **together emerging technology**

CMYK = 73/6/17/0 RGB = =9/179/206 HEX = #09B3CE

CMYK = 0/79/80/0 RGB = 241/93/64 HEX = #F15D40

together open
we
source


CMYK = 8/10/63/0 RGB = 237/217/122 HEX = #EDD97A

APPLYING THE DOT PATTERN DETAIL IN ADOBE PHOTOSHOP:

- Cut out square section of face, duplicate it to a new psd document
- Select: Image / Mode / Grayscale, then Image / Mode / Halftone Screen at 300dpi
- Set Frequency to 25 Lines per Inch, Angle to 45 degrees and choose "Diamond", click OK
- Select: Image / Mode / Grayscale place it back into original psd







MIDDLE LAYER - PORTRAIT

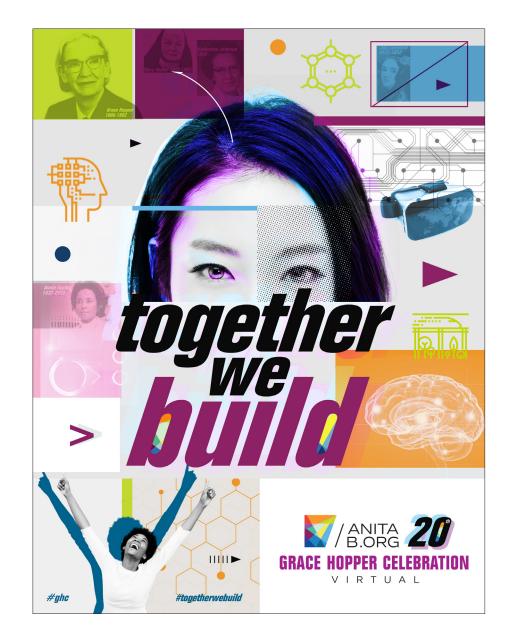


PORTRAIT: Looking straight into camera, slightly tilted down head. Convert to black and white / grayscale and crop as shown



TOP LAYER - TYPE

Objects can be moved and sized to fit with each different featured image of women







The "Brilliant" from the Anita B.org logo mark is used as an element inside cavitites of certain single words, that are large and otherwise important



Always 19° clockwise, to match the angle inside the Anita B.org logo mark.

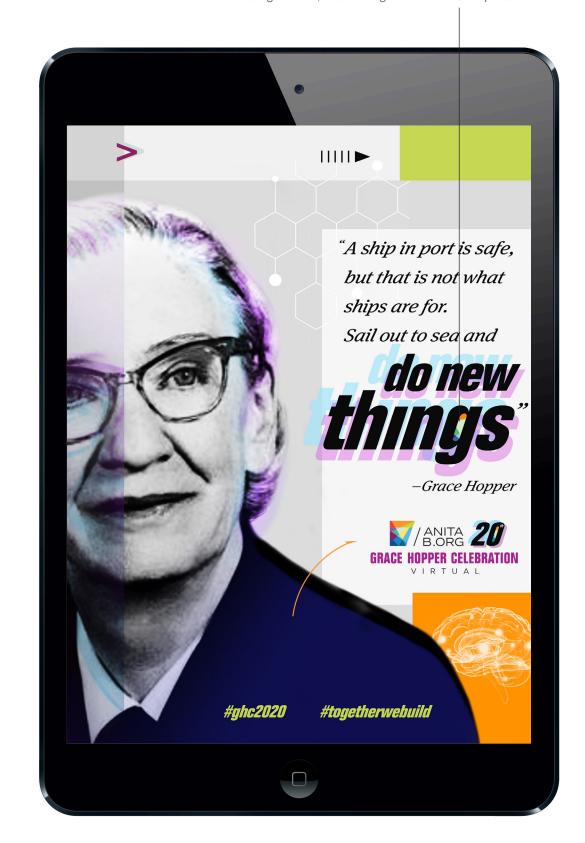
Even the slant of the italicized font is custom skewed to 19° CW.

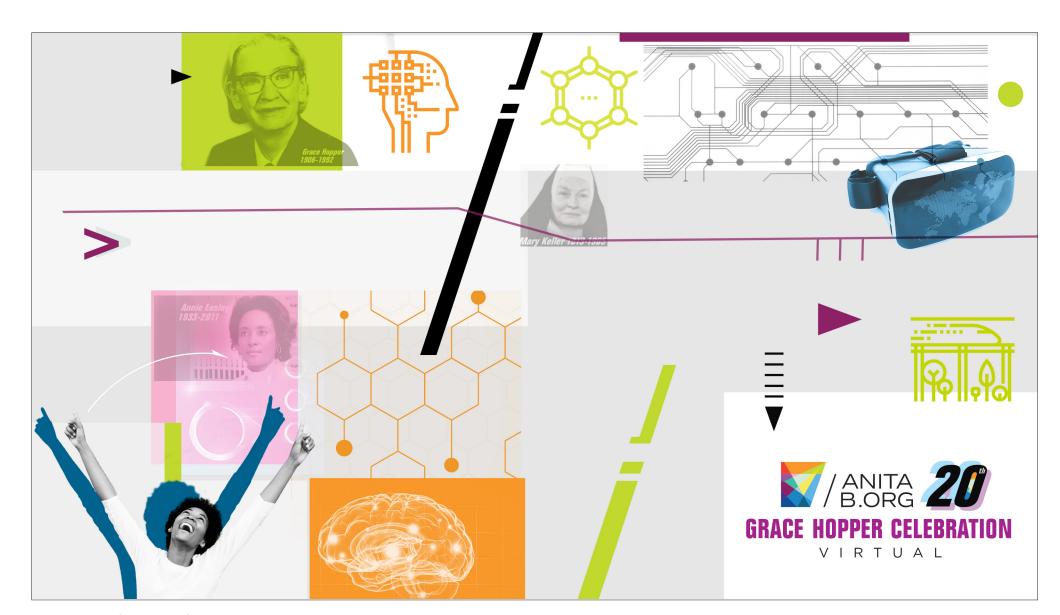
Font:
Folio Bold Condensed
110% Horizontal Scaling
Custom Italicized at 19°CW
Tracking -20

The "Brilliant" from the Anita B.org logo mark is used as an element inside cavitites of certain single words, that are large and otherwise important



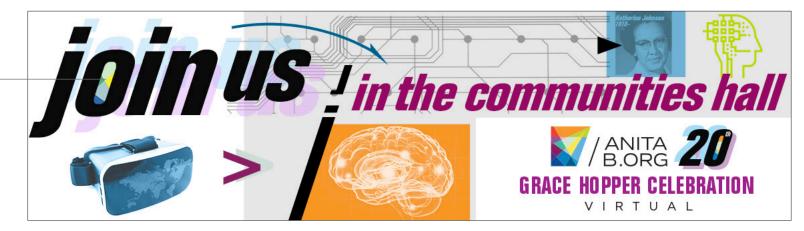






Zoom Background

The "Brilliant" from the Anita B.org logo mark is used as an element inside cavitites of certain single words, that are large and otherwise important



Digital Ad



Celebration App Icon



App Welcome Screen



Digital Ad



Digital Ad



Digital Ad



Digital Ad

Social Media Post General Celebration Announcement



Instagram and Facebook



Twitter

Social Media Post Keynote Speaker Announcement





Instagram and Facebook Twitter





Commemorative Celebration T-Shirt